

# LT2BC240216-W | DATASHEET

### High uniformity continuous LED backlight, 240 x 216 mm illumination area, white





#### **SPECIFICATIONS**

#### **Lighting specifications**

Modules		5x6
Illumination area width	(mm)	240
Illumination area height	(mm)	216
Number of LEDs		1440
Light color, peak wavelength		white, > 4500 K
Spectral FWHM	(nm)	-
Illuminance <sup>1</sup>	(klux)	13
Irradiance <sup>1</sup>	(W/m <sup>2</sup> )	-
Diffuser		yes
Collimation film		no

#### **Electrical specifications**

Supply voltage	(V)	24
Current <sup>2</sup>	(mA)	1940
Power consumption <sup>2</sup>	(W)	46.6
Typical pulse voltage	(V)	35.7
Max pulse current <sup>3</sup>	(mA)	4100
Peak power consumption	(W)	146.3
Max duty cycle	(%)	1
Max pulse duration	(ms)	1.5
Connector		M8
Included cable		CBLT003

#### **KEY ADVANTAGES**

**Excellent uniformity** 

Test report with measured uniformity

Ultra high-power light output and strobe mode operation For inspection and measurement of fast moving objects and an extended LED lifetime

Suitable for frequent cleaning

Thanks to the optical grade and scratch resistant protective cover

Wide selection and modular design Size options range from 48 x 36 to 288 x 216 mm available in red, white, green, blue and infrared

Compact design with reduced thickness (26 mm)

Special continuous alignment mode

**Optional integrated collimation film** 

The LT2BC series offers high power LED backlights designed to provide exceptional illumination performances and excellent uniformity.

#### **Mechanical specifications**

Length	(mm)	252.0
Width	(mm)	236.0
Height	(mm)	26.0
Mass	(g)	2052
Clamping system		8x M6 threaded holes

#### **Environment**

(°C)	0-40
(°C)	0-50
(%)	20-85 non condensing
	IP40
	Indoor use only
	(°C)

#### Eye safety

Risk group (CEI EN 62471:2010)

Exempt

<sup>1</sup> Minimum value, at max driving current, on emitting surface. Where n.a. is reported data is available upon request.

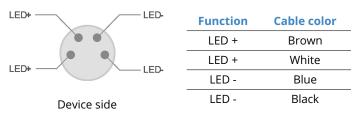
<sup>2</sup> Tolerance ±10%

<sup>3</sup> At 25°C. At max pulse width (1 ms), max pulse frequency = 15 Hz.

All product specifications and data are subject to change without notice to improve reliability, functionality, design or other. Photos and pictures are for illustration purposes only. Data are reported by design, actual lens performance may vary due to manufacturing tolerances.



#### **CONNECTOR PINOUT**

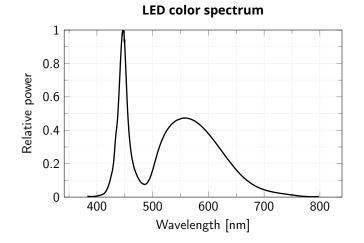


## **COMPATIBLE PRODUCTS**

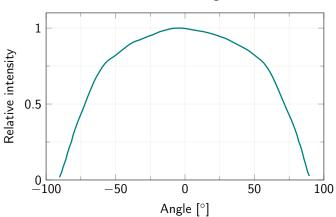
Full list of compatible products available here.



A wide selection of innovative machine vision components.



**Emission angle** 



All product specifications and data are subject to change without notice to improve reliability, functionality, design or other. Photos and pictures are for illustration purposes only. Data are reported by design, actual lens performance may vary due to manufacturing tolerances.